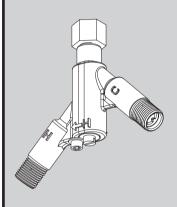
INSTRUCTIONS FOR MODELS

A-UCM




NEED HELP?

For additional assistance or service please contact:

SPEAKMAN®









www.speakman.com

92-A-UCM-01

TOOLS AND SUPPLIES

Adiustable Wrench



Flat Tip Screwdriver



IMPORTANT



- · Do not over-tighten any connections or damage
- Be sure to read instructions thoroughly before beginning installation.

SAFETY TIPS



Cover your drain to prevent loss of parts. Be sure to wear eye protection while cutting pipe.

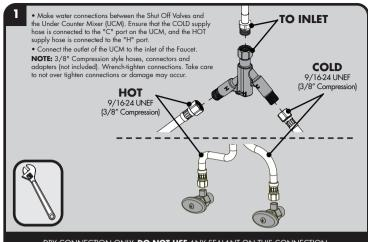
MAINTENANCE

Your new Speakman Product is designed for years of trouble-free performance. Keep it looking new by cleaning it periodically with a soft cloth. The use of harsh chemicals and abrasives on any of the Speakman custom finish products may damage the finish and void the product warranty. Please be sure to only use approved cleaners. Please contact Speakman for any clarification of acceptable cleaners.

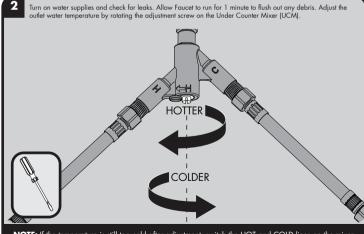
WARRANTY

0

Warranty information can be found at: www.speakman.com



DRY CONNECTION ONLY. **DO NOT USE** ANY SEALANT ON THIS CONNECTION.



NOTE: If the temperature is still too cold after adjustment, switch the HOT and COLD lines on the mixer.