
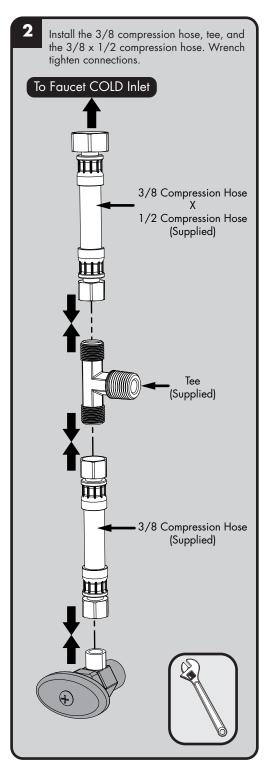

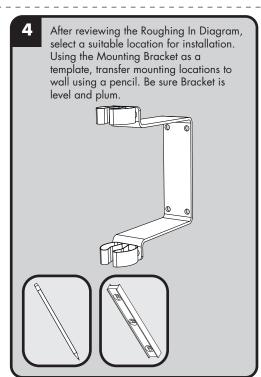


all emergency equipment shall be tested weekly to verify proper operation and inspected annually to assure conformance with ANSI Z358.1-2009 requirements.









drill holes in marked locations. Insert Wall Anchors into wall and ensure they are flush with the wall surface. Secure Bracket to Wall Anchors with the included Mounting Screws.

If mounting into wood, use included

Mounting Screws to secure Bracket

directly to wall. If mounting to drywall, select

drill bit slightly smaller than Wall Anchors and

